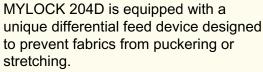


## RELIABLE PERFORMANCE AND INDUSTRIAL QUALITY





Two feed dogs are used : one feeds the appropriate amount of fabric for the setting on the stitch length dial and the other pulls or pushes the fabric according to the ratio set on the differential feed dial.

The ratio of differential feed can be selected from a range of 0.5 to 2.2. Both stitch length and differential feed dials can be set at any time, even while sewing.



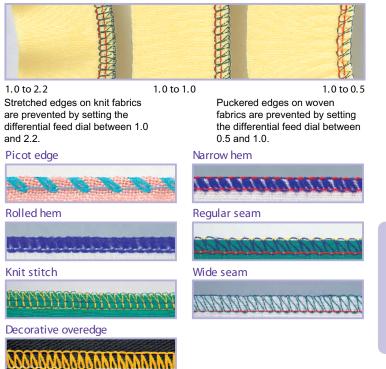
ADJUSTABLE CUTTING WIDTH Depending on the type or thickness of the material you sew, the seams may be too loose or too tight even when the tensions are correctly adjusted. In these cases, you can easily adjust the cutting width with this dial to correct the seam tension.

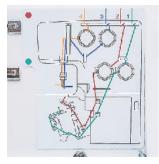


## EASY ROLLED HEM CHANGE-OVER

No need to change the needle plate for rolled hemming. Just slide the needle plate setting knob to the "R" position to switch the chaining finger to that for rolled hemming.

## RANGE OF DIFFERENTIAL FEED RATIO





Threading chart and colorcoded thread guides make threading quick and easy.



Upper knife can be quickly and easily deactivated by the turn of a knob.

## SPECIFICATIONS

●Seam type : 3 or 4 thread overlock ●Needle : regular type (15x1SP) ●Seam length : 1-5mm ●Seam width : 3.5mm (Regular), 5.7mm (Wide), 2.0mm (Narrow) ●Differential feed ratio : 0.5-2.2 ●Needle guard : front & back ●Cutting width adjustable : 3.1-5.1mm ●Upper knife : retractable ●Tension dials : numbered (one rotation) ●Threads guides : color-coded ●Presser foot : snap-on type ●Speed control : electronic



1-1 Kyobashi 3-chome, Chuo-ku, Tokyo 104-8311, Japan cable : JANOME TOKYO Telephone : 03-3227-2033 E-mail : support@gm.janome.co.jp Fax : 03-3281-1160 TC1204D01 Printed in Japan.